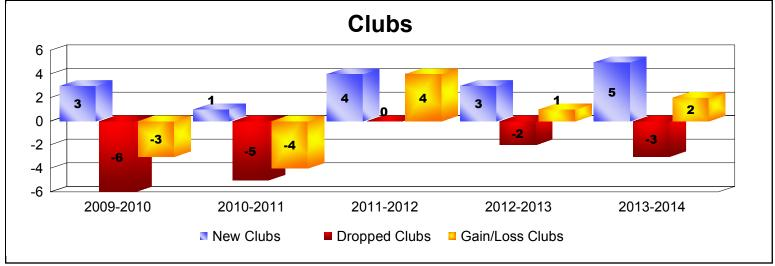
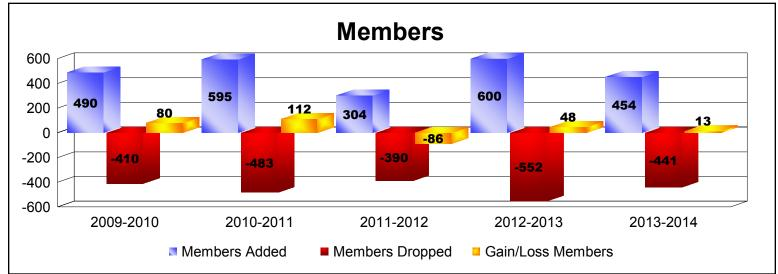
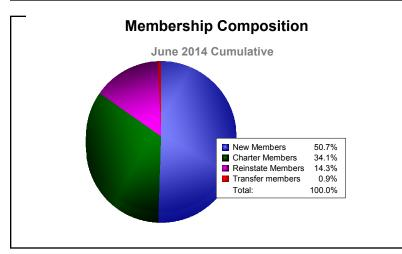
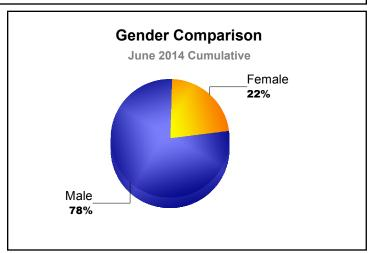
District 324B5 As of June 2014 Cumulative

Year	New Clubs	Dropped Clubs	Gain/ Loss Clubs	New Members	Charter Members	Reinstate Members	Transfer Members	Total Member Added	Total Members Dropped	Gain/ Loss Members
2009-2010	3	-6	-3	316	62	98	14	490	-410	80
2010-2011	1	-5	-4	476	23	72	24	595	-483	112
2011-2012	4	0	4	174	104	24	2	304	-390	-86
2012-2013	3	-2	1	311	66	220	3	600	-552	48
2013-2014	5	-3	2	230	155	65	4	454	-441	13
Average	3	-3	0	301	82	96	9	489	-455	33









MBR0065 Page 1 of 1 9/2/2014 12:31:04PM